Revisiting the economic growth model in Romania – some lessons from the crisis

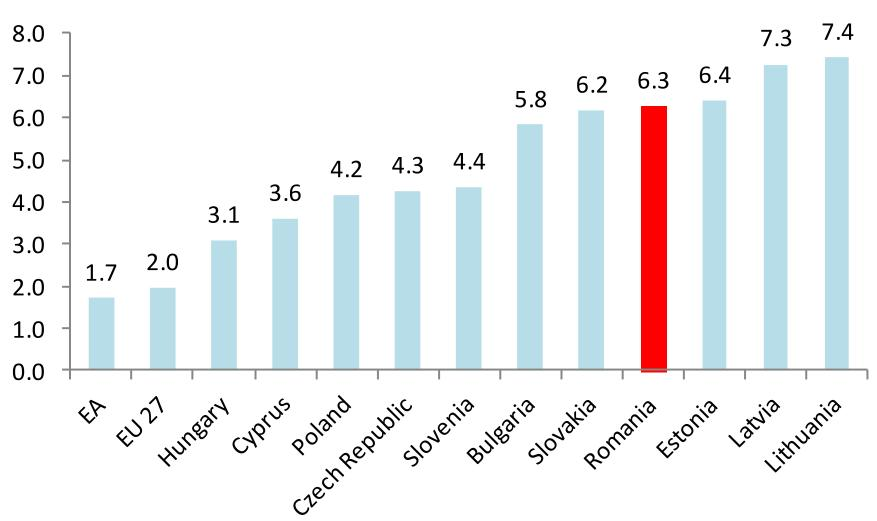
Ionut Dumitru
President of the Fiscal Council and Chief-Economist at Raiffeisen
Bank*

11 September 2012

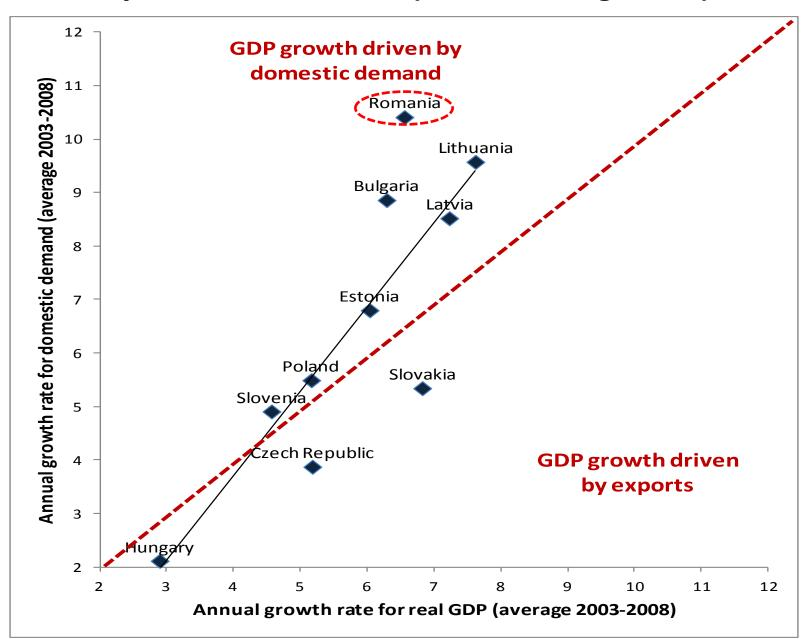
*The opinions expressed here are those of the author and do not necessarily reflect the positions of the institutions the author is associated with

High growth rate in the pre-crisis period ...

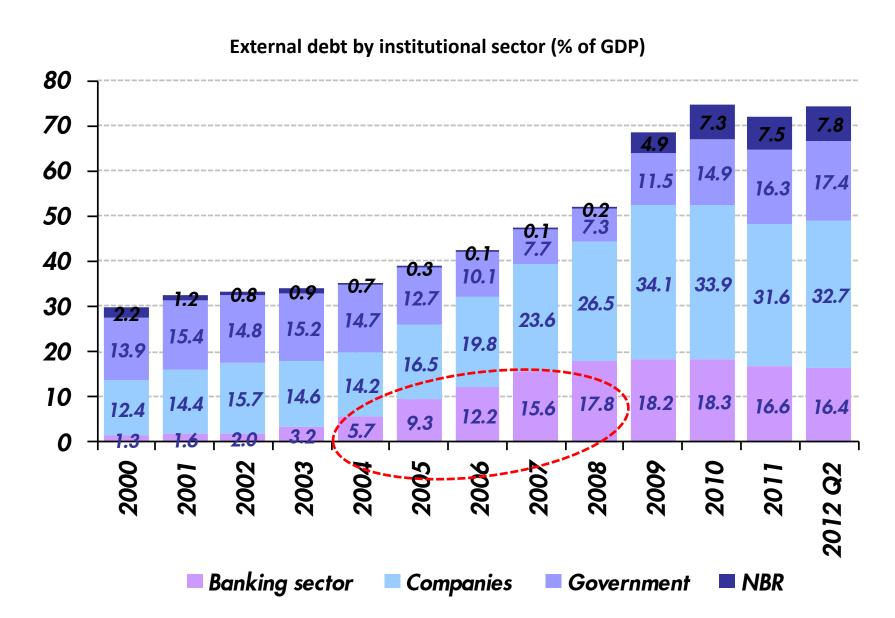




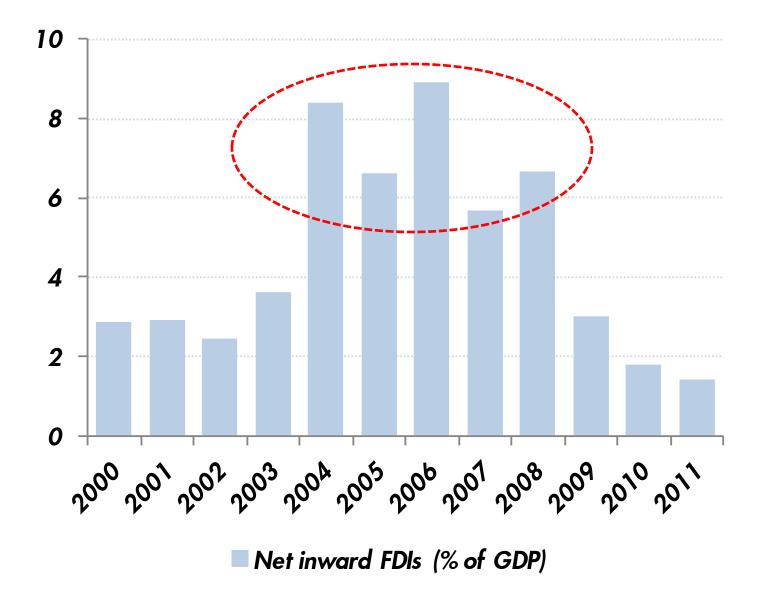
... driven by domestic demand (unbalanced growth)...



... financed by debt-generating capital inflows...



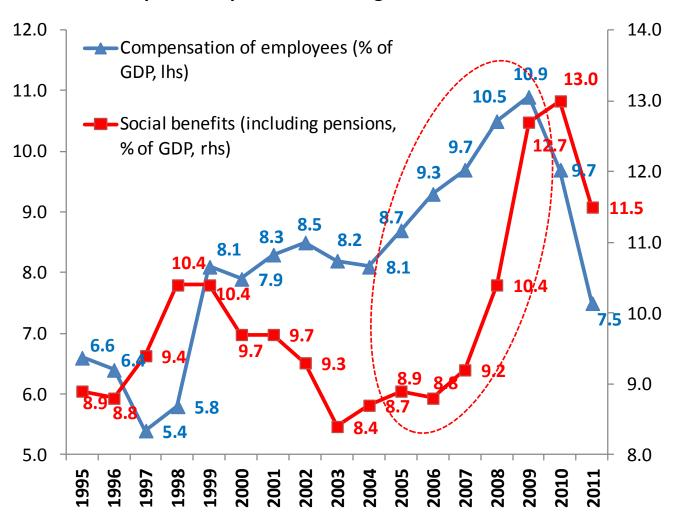
... and FDIs...



Source: NBR

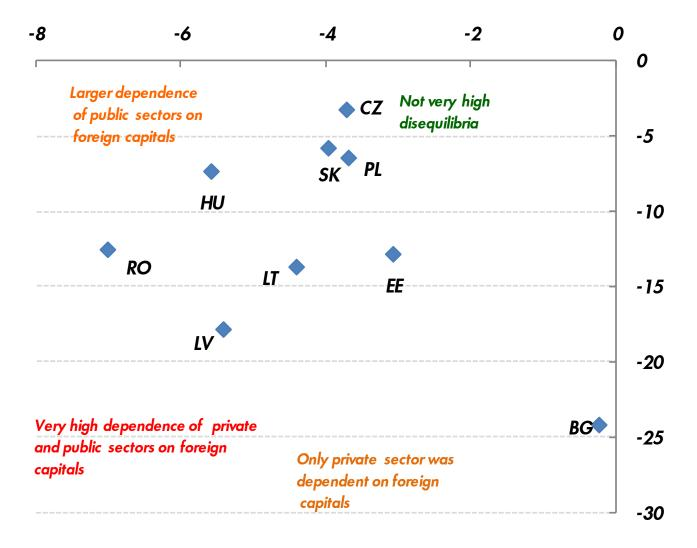
...public expenditures increased very rapidly, fueling the overheating...

Development of public sector wages and social benefits

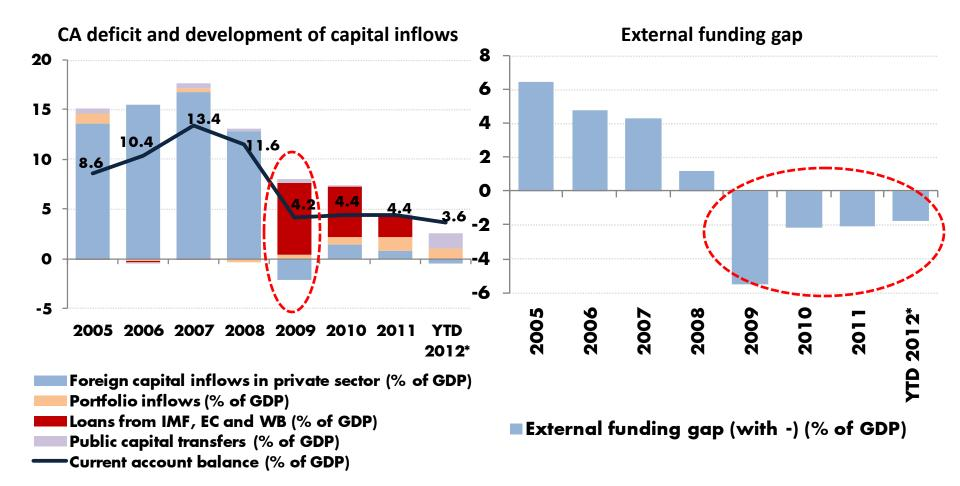


...leading to increasing imbalances in the private sector, but also in the public sector

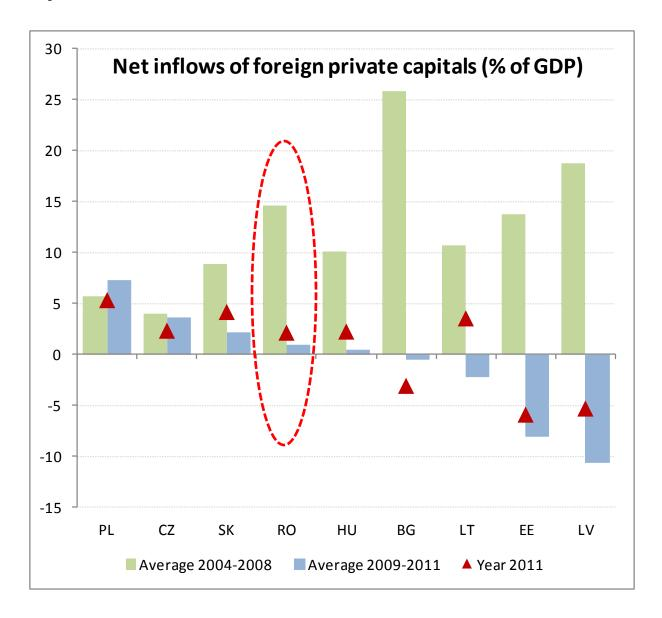
Structural budget balance (% of GDP, average 2007-2008)



Sudden stop of private capital inflows in 2009...

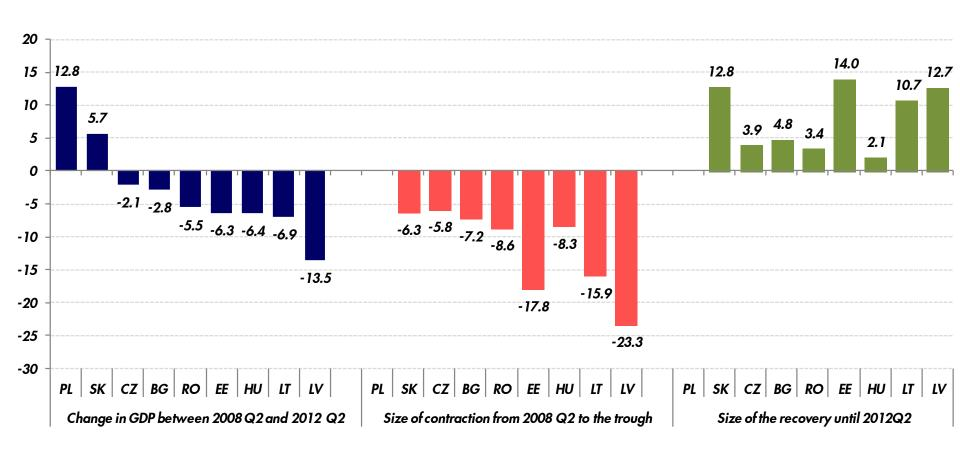


...a similar pattern was recorded in the other CEE countries...

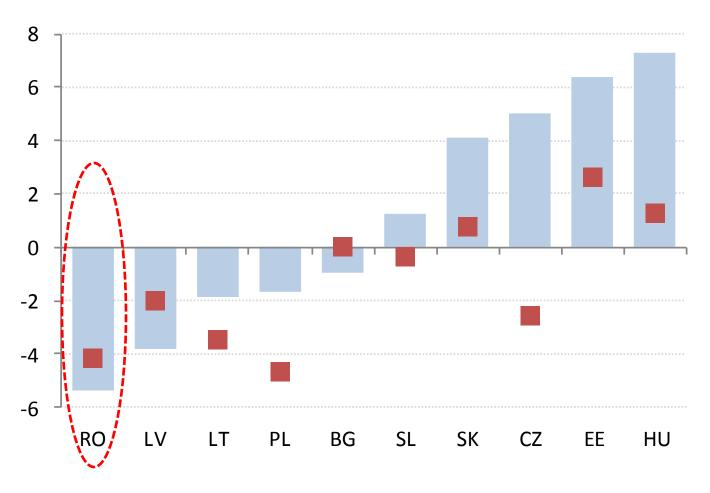


Source: EUROSTAT

...leading to a contraction in economic activity...

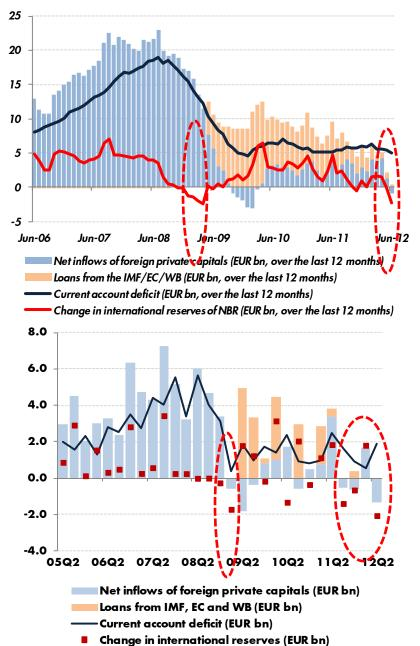


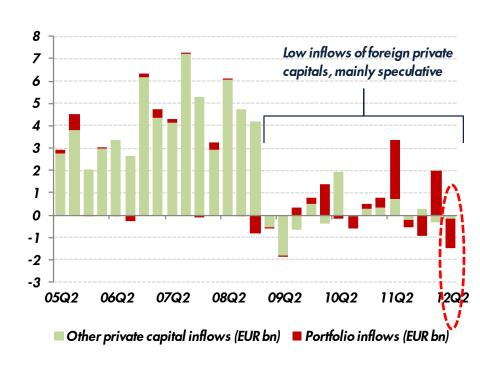
The CA was adjusted, but the current level is still high compared with other CEE countries...



- Balance for foreign trade in goods and services (% of GDP in 2012 Q1)
- Current account balance (% of GDP in 2012 Q1)

...being financed during the crisis mainly by the external financing package (IMF/EC/WB) and volatile private capital inflows





1. A new growth agenda is needed

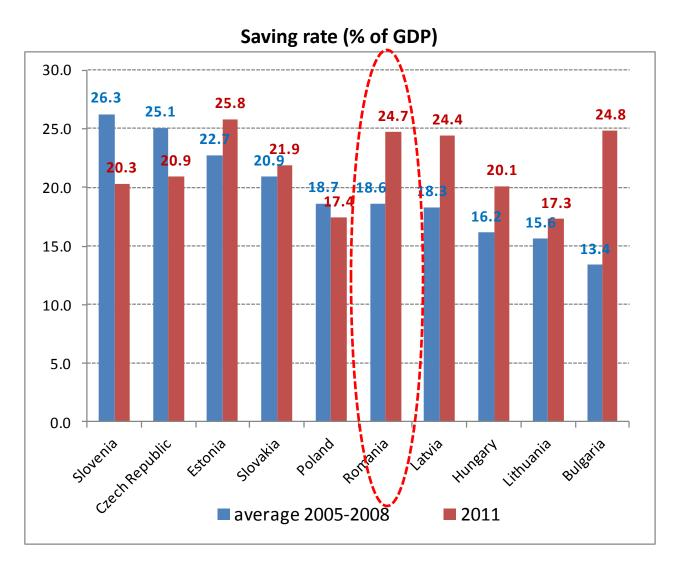
- > Pre-crisis growth model looks neither desirable nor possible in the future;
- > Asian style growth (investing only the local savings) or the capital inflows will resume?

Key pillars of the new growth model:

- Higher domestic savings and lower reliance on foreign savings;
- Higher employment rate and higher labor productivity;
- ➤ Limited real exchange rate appreciation and strict control of wage-productivity growth balance;
- Increasing EU funds absorption;
- Increasing reliance on tradable sector, expanding and diversifying exports;
- Accept immigration to offset partially the negative demographics;

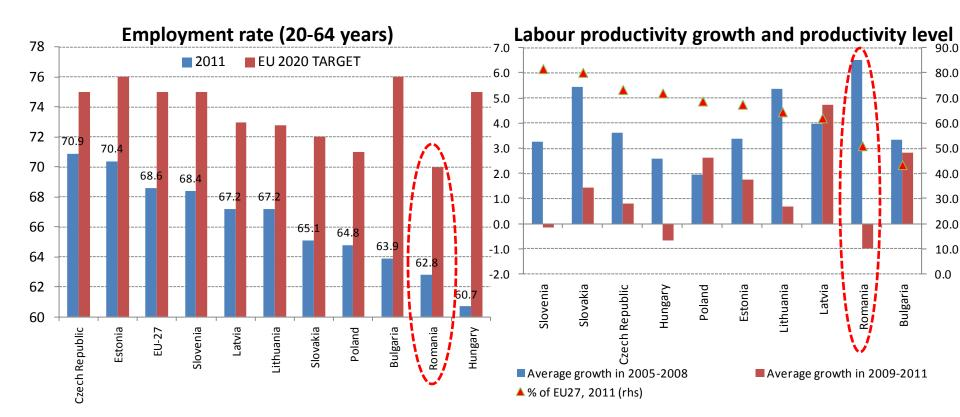
1. A new growth agenda is needed

1.1 Higher domestic savings and lower reliance on foreign savings



1. A new growth agenda is needed

1.2 Higher employment rate and higher labour productivity (1)



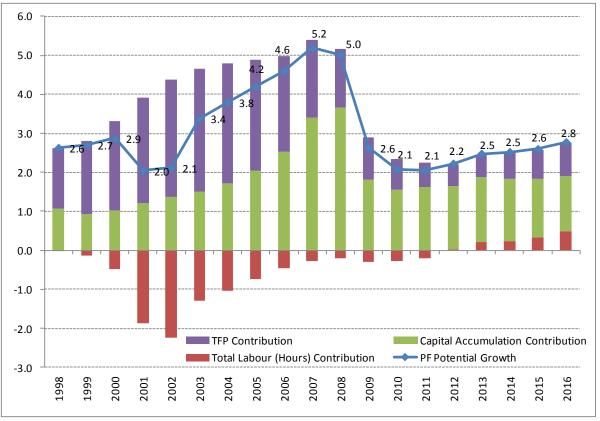
- > Romania has one of the lowest employment rates in EU;
- Increase effective retirement age; education reform and lifelong learning; stimulate re-skilling and job search; re-attract Romanians working abroad.
- Increase efficiency of public administration (including through introduction of e-government).

Source: EUROSTAT

1. A new growth agenda is needed

1.2 Higher employment rate and higher labour productivity (2)





- > the high potential GDP growth in the pre-crisis period was driven mainly by large capital inflows.
- The contribution of capital and TFP is expected to be much lower after the crisis;
- > The contribution of labour should increase.

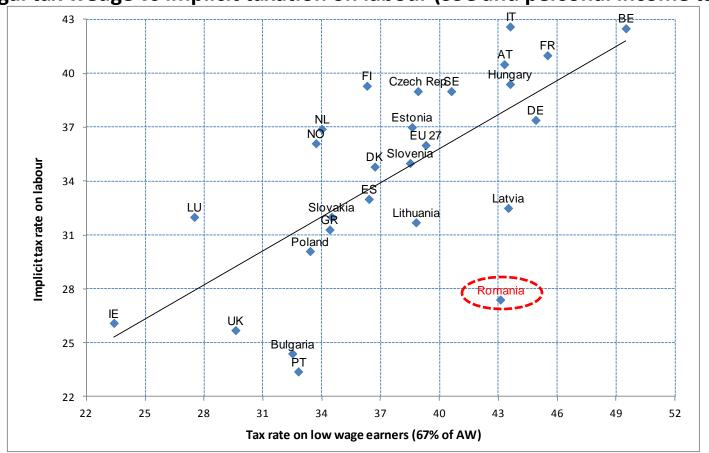
Source: European Commission

1. A new growth agenda is needed

1.2 Higher employment rate and higher labour productivity (3)

- Fight undeclared work and reduce tax evasion;
- > Legal tax wedge on labour is high in Romania, but implicit taxation is relatively low.

Legal tax wedge vs implicit taxation on labour (SSC and personal income tax)

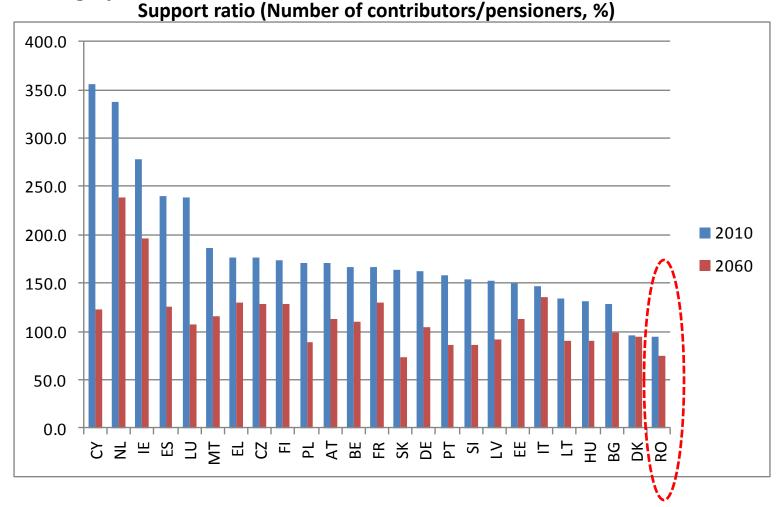


Source: EUROSTAT

1. A new growth agenda is needed

1.2 Higher employment rate and higher labor productivity (4)

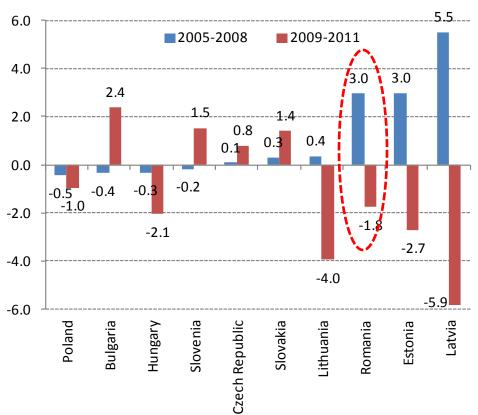
➤ An increase in employment rate is highly needed also to offset partially the negative impact of demographics.



1. A new growth agenda is needed

1.3 Strict control of wage-productivity growth balance

Unit labour costs growth (%, annual average)

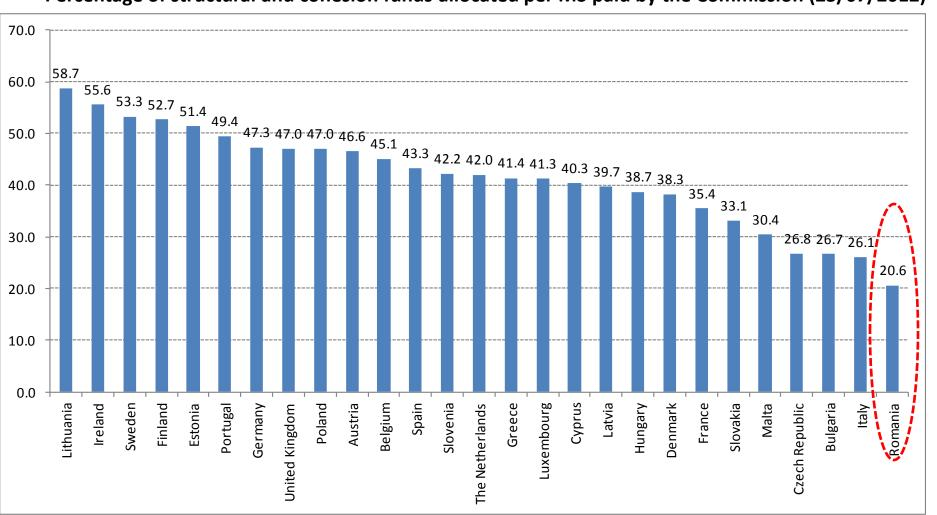


➤ ensure wage growth never exceed productivity growth –increase labour market flexibility; open labour market to immigration; strictly control increases in public sector wages.

1. A new growth agenda is needed

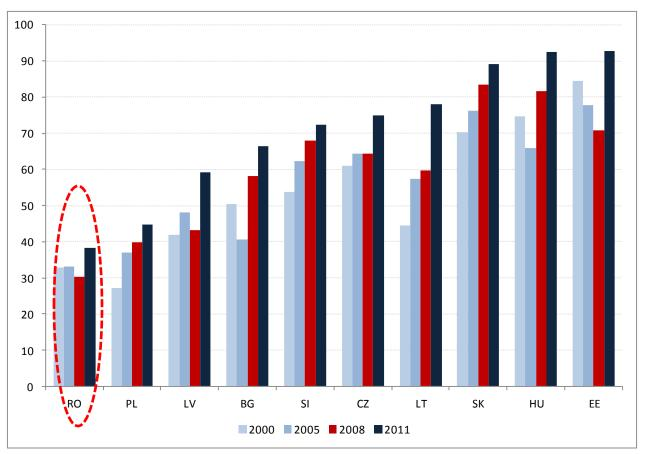
1.4 Increasing EU funds absorption

Percentage of structural and cohesion funds allocated per MS paid by the Commission (23/07/2012)



- 1. A new growth agenda is needed
- 1.5 Increasing reliance on tradable sector (a more balanced growth), expanding and diversifying exports (1)

Export to GDP ratio (%)

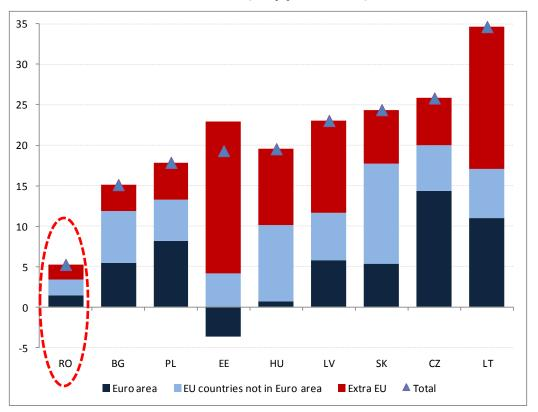


Source: EUROSTAT

1. A new growth agenda is needed

1.5 Increasing reliance on tradable sector, expanding and diversifying exports (2)

Exports of goods by destinations - change between 2000 and 2011 (in pp of GDP)



➤ Increase focus on extra-EU exports — restore economic relations with other emerging markets (BRICs, Arab countries, African Countries) promoting FDIs from non-EU countries in Romania in exchange to access to their domestic markets.

Source: EUROSTAT

1. A new growth agenda is needed

1.5 Increasing reliance on tradable sector, expanding and diversifying

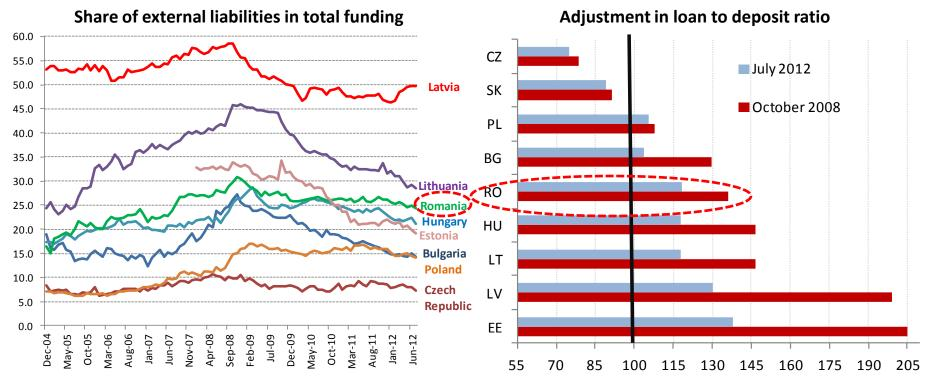
exports (3)

Top 20 export markets in 1991		Top 20 export markets in 2011	
Former Soviet Union	23.0	Germany	18.6
Germany	10.9	Italy	12.8
Italy	6.1	France	7.5
Netherlands	5.3	Turkey	6.2
France	4.1	Hungary	5.6
Former Yugoslavia	4.0	Bulgaria	3.6
UK	3.7	UK	3.2
Turkey	3.6	Netherlands	3.1
China	3.3	Spain	2.4
US	2.9	P oland	2.4
Austria	2.5	Russian Federation	2.3
Japan	2.3	Austria	2.2
Poland	2.1	Belgium	2.0
Liban	1.9	Ukraine	1.8
Hungary	1.9	US	1.8
Czech Rep.	1.7	Czech Rep.	1.7
Egypt	1.6	Slovakia	1.6
Switzerland	1.6	Serbia	1.5
Bulgaria	1.4	Greece	1.4
Syria	1.3	Republic of Moldova	1.3
Total top 20	85.2	Total top 20	83
EU 27	44.3	EU 27	71.1
Former Soviet Union	23.0	Former Soviet Union	6.0
Arab countries	4.0	Arab countries	2.0
African countries 3.9		African countries	21

Source: NIS

2. A new banking model is needed

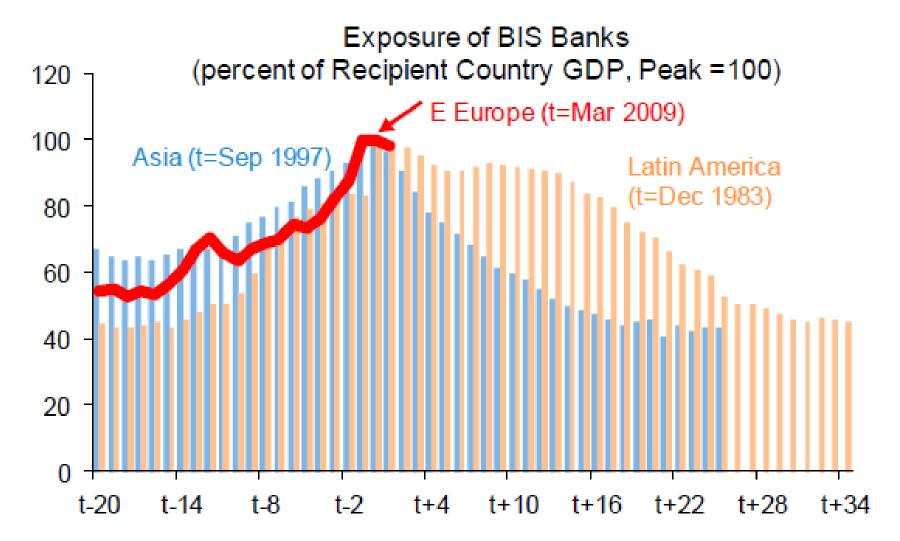
2.1 More balanced funding model is needed...



- > Back to "basics" era of cheap funding from abroad to fuel credit boom is over:
 - more reliance on LCY deposits and LCY loans;
- ➤ Developing local capital markets;
- ➤ Increasing cooperation and better management of supervisory bias/conflicts.

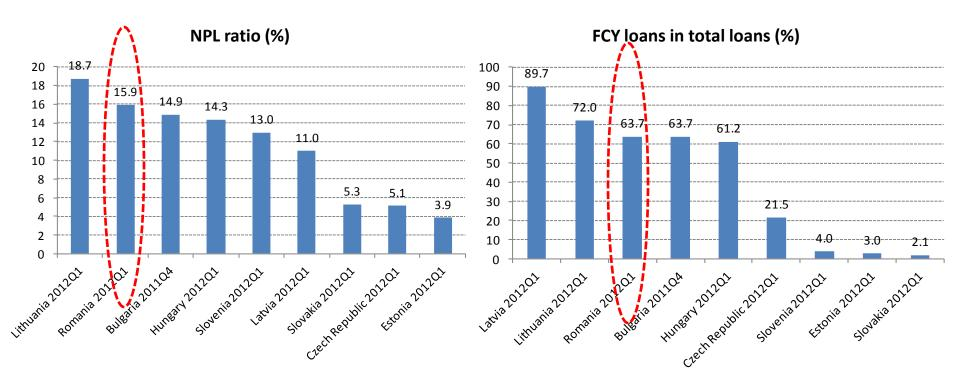
2. A new banking model is needed

2.1 ... as deleveraging of EU banks is expected to continue



2. A new banking model is needed

2.2 Clean-up balance sheets and discourage lending in FCY

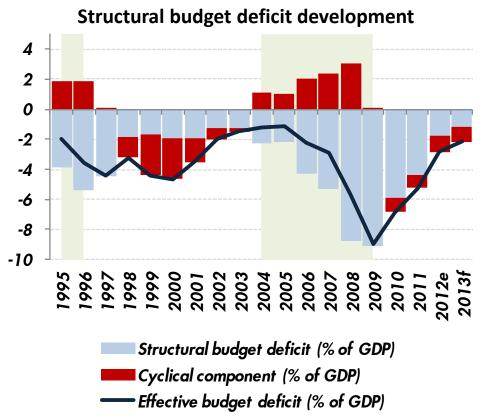


- ➤ NBR introduced in 2003-2008 tight administrative and prudential regulations to curb lending growth (especially in FCY for unhedged borrowers), but the impact was short-lived loans started to be originated directly from abroad or exported abroad.
- ➤ An increasing cooperation and coordination between host and home countries supervisors is strongly needed.

3. Prudent fiscal policy is strongly needed in the future

3.1 Countercyclical fiscal policy is crucial

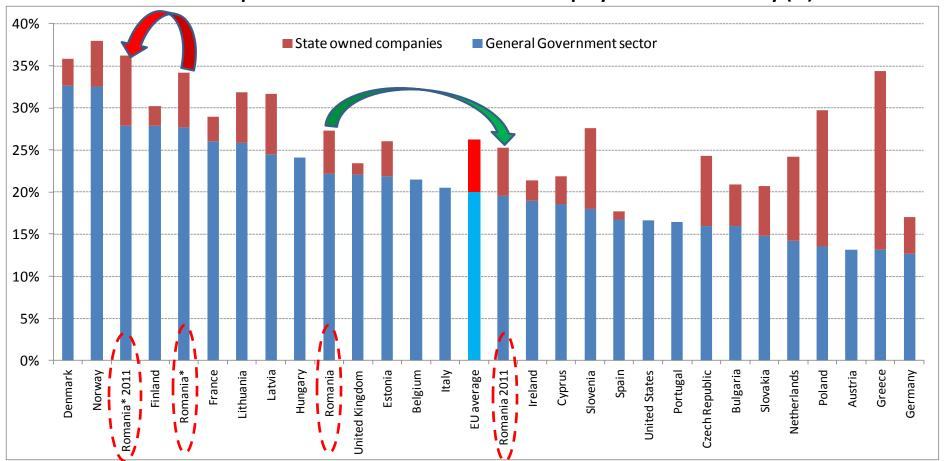
- ➤ Countercyclical fiscal policy is highly needed build fiscal buffers during good times the new fiscal Compact at the EU level will help
- ➤ Implementation of fiscal rules and debt thresholds to improve longer-term fiscal sustainability.



3. Prudent fiscal policy is strongly needed in the future

3.2 Very prudent public wage and public personnel policies are a must

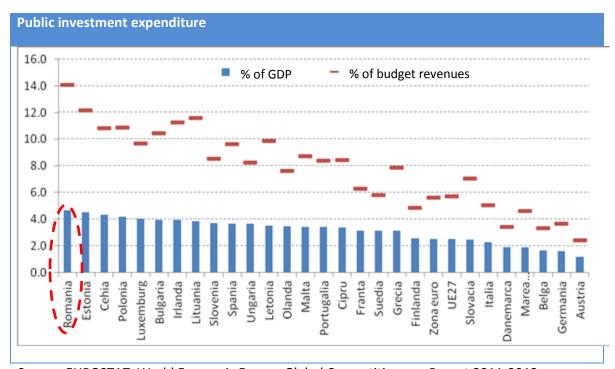
Ratio of public workers to total number of employees in the economy (%)

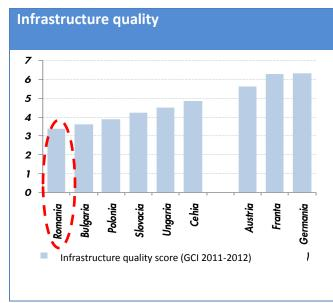


Note: Data for 2008 from LFS – Labour Force Surveys (including the employees from the informal economy) *Calculation based on the number of employees officially reported by employers (only the taxpayers)

3. Prudent fiscal policy is strongly needed in the future

3.3 Efficiency of public spending should increase significantly



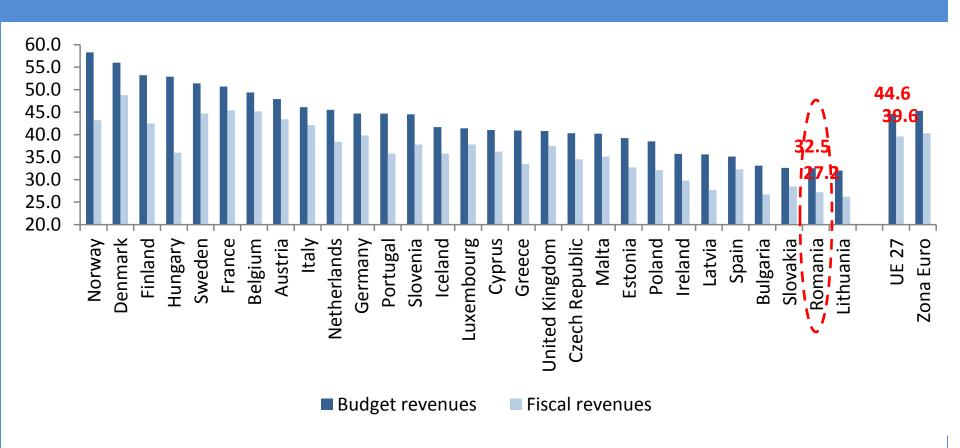


Source: EUROSTAT, World Economic Forum, Global Competitiveness Report 2011-2012

3. Prudent fiscal policy is strongly needed in the future

3.4 Tax collection improvement is a must ...

Budget revenues and fiscal revenues (% of GDP, ESA 95, 2011)



Source: EUROSTAT; tax revenues include social contributions

3. Prudent fiscal policy is strongly needed in the future

3.4 ...as the tax evasion is very high...

% of GDP	2004	2005	2006	2007	2008	2009	2010
Tax evasion from undeclared work:	3.7%	3.9%	4.3%	4.6%	4.6%	5.8%	5.9%
- personal income tax (PIT)	0.8%	0.8%	0.9%	1.0%	1.1%	1.3%	1.4%
- social security contributions (SSC)	2.9%	3.1%	3.4%	3.5%	3.5%	4.5%	4.5%
VAT fraud	3.0%	3.7%	4.8%	4.5%	3.8%	3.8%	3.6%
Tax evasion from informal economy (households)	0.6%	0.7%	0.8%	0.9%	0.9%	0.7%	0.8%
Total VAT, SSC and PIT tax evasion	7.3%	8.4%	9.9%	10.0%	9.3%	10.3%	10.3%
Unobserved economy gross value added*	14.5%	16.6%	19.2%	20.0%	19.6%	20.9%	21.5%

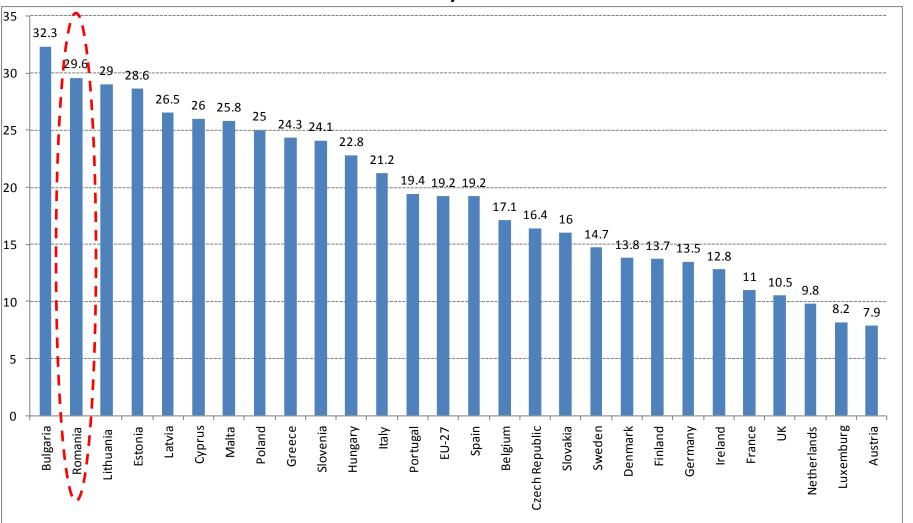
Source: Fiscal Council's calculation based on Nation Institute of Statistics data

^{*} National Institute of Statistics estimate

3. Prudent fiscal policy is strongly needed in the future

3.4 ... as a result of very high share of "shadow" economy

Share of shadow economy in GDP in EU-27 countries



Source: Schneider, F. (2012), "Size and development of the Shadow Economy from 2003 to 2012: some new facts"